

Review Article



Brief psychosocial interventions improve quality of life of patients receiving palliative care: A systematic review and meta-analysis

Palliative Medicine
2019, Vol. 33(3) 332–345
© The Author(s) 2019
Article reuse guidelines:
sagepub.com/journals-permissions
DOI: 10.1177/0269216318818011
journals.sagepub.com/home/pmj

\$SAGE

Marco Warth¹, Jens Kessler², Friederike Koehler¹, Corina Aguilar-Raab¹, Hubert J. Bardenheuer² and Beate Ditzen¹

Abstract

Background: Patients with a terminal disease report a high need for psychosocial and spiritual support. Previous literature reviews on psychosocial interventions in palliative care were restricted to certain subtypes of techniques, included a wide range of patients, conditions, and settings, or required a number of sessions unrealistic to be achieved in patients nearing the end of their lives.

Aim: The aim of this study was to review and synthesize the evidence on brief psychosocial interventions (i.e. four sessions or less and less than 21 days) for patients receiving palliative treatment.

Design: We performed a systematic review and meta-analysis in accordance with standard guidelines and a pre-registered protocol (PROSPERO: CRD42018082713).

Data sources: Electronic databases, journals, and references were searched for controlled clinical trials. We used the Cochrane criteria to assess the risk of bias within studies.

Results: In total, 15 studies met the eligibility criteria and reported the effects of 17 interventions and a total of 1248 patients. The most frequently used techniques were life review techniques and music therapy. After exclusion of outliers, psychosocial interventions showed to be superior with regard to the improvement of quality of life (effect size = 0.36, confidence interval = 0.08 to 0.64), and the reduction of emotional (effect size = -0.51, confidence interval = -0.77 to -0.26) and existential distress (effect size = -0.40, confidence interval = -0.71 to -0.07) compared to the control groups.

Conclusion: Brief psychosocial interventions can improve clinically relevant health outcomes and should therefore be made available for patients receiving palliative care.

Keywords

Palliative care, cancer, dignity therapy, life review, music therapy, quality of life, emotional distress, existential distress

What is already known about the topic?

- Emotional and existential suffering associated with a terminal illness has a negative impact on the quality of life of patients receiving palliative care.
- In addition to traditional psychotherapy, novel psychosocial interventions to address end-of-life care issues are emerging.
- Recent literature reviews summarized the evidence on single techniques (e.g. life review interventions, mindfulness, music therapy) and included patients with a longer life expectancy or interventions with a high number of sessions.

What this paper adds?

• This article is the first comprehensive synthesis of clinical trials investigating the effects of different psychosocial interventions in palliative care.

Corresponding author:

Marco Warth, Institute of Medical Psychology, Center for Psychosocial Medicine, University Hospital Heidelberg, Bergheimer Straße 20, 69115 Heidelberg, Germany.

Email: marco.warth@med.uni-heidelberg.de

¹Institute of Medical Psychology, Center for Psychosocial Medicine, University Hospital Heidelberg, Heidelberg, Germany

²Center of Pain Therapy and Palliative Care Medicine, Department of Anesthesiology, University Hospital Heidelberg, Heidelberg, Germany

 By focusing strictly on "brief" interventions, this article addresses healthcare issues specifically relevant for patients nearing the end of their live.

Meta-analysis revealed beneficial effects of psychosocial interventions on quality of life, emotional distress, and existential distress.

Implications for practice, theory, or policy

- Life review interventions and music therapy were the most frequently used techniques in the included studies.
- Despite their limited number of contact sessions, these interventions showed positive effects on clinically relevant health outcomes and should therefore be made available for terminally ill patients.

Background

The need for psychosocial and spiritual support is very common in patients facing a terminal disease.1-4 Psychosocial distress may become manifest in symptoms of depression and anxiety or feelings of hopelessness, demoralization, or loss of control.^{5,6} Moreover, the anticipation of the end of life may induce existential suffering or death anxiety4 and family members can experience complications in the process of bereavement and loss.^{2,7} Accordingly, health care regulations in many countries provide a unique team composition in inpatient palliative care units and hospices that—besides specialized physicians and nurses—can include psychologists, social workers, creative arts therapists, physiotherapists, occupational therapists, or chaplains.^{8,9} In order to contribute to improving or maintaining the quality of life of patients and relatives, these disciplines need to develop and scientifically evaluate original approaches that are specifically designed to meet the needs of patients in various stages of a life-threatening disease. 10

The World Health Organization defines palliative care as a multidisciplinary approach "[...] that improves the quality of life of patients and their families facing the problem associated with life-threatening illness." This includes—but is not limited to—end-of-life or hospice care, which in some countries is restricted to the last 6 months of life. 12,13 Hence, in an end-of-life situation, interventions in palliative care need to adapt to specific requirements that may include physical weakness, mental deficits, rapidly changing physical states, and a very limited amount of time to work with a patient. 14 Therefore, the conception and evaluation of brief interventions may become particularly relevant.

Since an incurable illness not only encompasses the physical burden of the patient, it is surprising that the question of how to "palliate" psychosocial and existential suffering remains poorly addressed. Accordingly, reports and guidelines identified a lack of effective treatments and call for an improvement of evidence-based psychosocial palliative care. Psychosocial interventions can be defined as "any intervention that emphasizes psychological or social factors rather than biological factors." The

most commonly used psychosocial treatments in palliative care are cognitive-behavioral therapy, life review or meaning-centered interventions, creative arts—based therapies, and mindfulness. 14,19 Scholarly literature provides evidence for the effectiveness of cognitive-behavioral therapy in cancer care where supportive interventions were shown to reduce emotional distress, to strengthen adaptive coping, or to reduce physical symptom burden in early or advanced stages of the disease. 5,14 Research in palliative care settings, however, is very rare. 14

Recently, different life review interventions such as dignity therapy,²⁰ the structured life review,²¹ or meaning-centered therapy²² have been developed to address the specific requirements of terminally ill patients.¹⁹ These approaches aim to strengthen the sense of identity and continuity by reflecting important aspects of the patient's life.²³ Some provide support in creating an intellectual or physical legacy¹⁹ (e.g. a photo book or written transcript), addressing the wish for generativity (i.e. the comfort of knowing that something lasting of oneself will transcend death).²⁴ High patient satisfaction and moderate effects on spiritual well-being, general distress, and quality of life were found in a meta-analysis,²⁵ while primary studies in part failed to show significant effects on other outcomes such as patient dignity.^{26–29}

Creative arts—based therapies have been used in end-of-life care for more than 35 years. ^{30–32} The aim is to support the management of symptoms, to enhance emotion regulation and communication skills, and to facilitate spiritual experiences. ^{33,34} Expression through arts and music was shown to create feelings of meaning and hope. ^{35–39} Systematic reviews on a limited number of clinical trials showed beneficial effects of music therapy on pain relief and quality of life, but also revealed a high risk of methodological bias. ^{40–42}

Mindfulness is defined as to pay attention "on purpose, in the present moment, and non-judgmentally." ⁴³ Mindfulness-based interventions—such as the 8-week mindfulness-based stress reduction program—have been shown to improve health outcomes in different settings ^{44,45} and to reduce anxiety, depression, sexual difficulties, stress, and sleep disturbances in various oncological conditions. ^{46–48} However, with regard to

Table 1. Eligibility criteria.

| Domain | Inclusion criteria | | | | | |
|---------------|--|--|--|--|--|--|
| Patients | Advanced terminal illness Passiving innetiant as output including /bassiva care OR average survival programs < 2 months | | | | | |
| | Receiving inpatient or outpatient palliative/hospice care OR average survival prognosis < 3 months More than 50% with a primary cancer diagnosis | | | | | |
| Interventions | Brief interventions: four sessions or less AND less than 21 days | | | | | |
| | Provided by a trained therapist or nurse | | | | | |
| | Psychosocial interventions: psychotherapy (cognitive-behavioral, psychodynamic, supportive), life review interventions (dignity therapy, meaning-centered therapy, life review), mind-body interventions (yoga, mindfulness, meditation), creative arts-based therapies (music therapy, art therapy), other approaches (counseling, forgiveness, compassion-based therapy) | | | | | |
| Comparators | No treatment/waitlist Treatment as usual/standard care Active attention control | | | | | |
| Outcomes | Primary outcome (pre to post): generic quality of life/well-being measures Secondary (pre to post): Emotional distress, for example, depression, anxiety, mood, emotional well-being Existential distress, for example, spiritual well-being/distress, hope | | | | | |
| Study designs | Randomized controlled trials Controlled clinical trials | | | | | |

palliative care, only few studies with a high risk of bias evaluated the short-term effects of and single mindfulness techniques (e.g. mindful breathing, body scan meditation).^{49,50}

An increasing number of clinical trials highlight the growing awareness of the importance of emotional and spiritual support in palliative care. Moreover, recently published systematic reviews on life review interventions, 25-29 creative arts-based therapies, 41,42,51 and mindfulness⁵⁰ in high-impact journals have promoted an ongoing discourse on the potential of psychosocial interventions. However, the majority of trials included a wide range of patients, stages of a disease, and settings (e.g. advanced cancer patients, nursing homes) or studied interventions which require a number of sessions unrealistic for patients nearing the end of life. Hence, research still lacks a focus on the specific characteristics of palliative end-of-life care. In contrast to, for example, other psychiatric or psychotherapeutic settings, psychosocial interventions in palliative care need to consider high attrition rates due to rapidly changing physical states, abbreviated session time, and a very limited number of sessions per patient.¹⁴ As the distinction between different forms of palliative, hospice, and/or end-of-life care may vary between countries and their health care systems, we tried to address this issue by focusing on brief psychosocial interventions in palliative care, which we believe could be applied to different end-of-life care settings. The average length of stay of a patient on a palliative care unit has been reported to be approximately 12 days.⁵² Considering attrition, weekend times, and part-time employment of psychosocial staff,53 we defined a "brief intervention" as one that requires a frequency of four sessions or less and that could therefore take place on every third day. In

addition, this maximum number of four sessions had to be completed within a contact period of less than 21 days in order to exclude studies with a low number of sessions but an unrealistically high overall treatment span. Hence, the aim of this study was to systematically review the literature and to statistically synthesize the evidence on *brief* psychosocial interventions for patients receiving palliative treatment.

Methods

The design of this study was a systematic review and mixed-effects meta-analysis. A systematic literature review "attempts to collate all empirical evidence that fits pre-specified eligibility criteria to answer a specific research question." For this purpose, a study protocol was entered in the international prospective register of systematic reviews (PROSPERO-ID: CRD42018082713). The steps were conducted in accordance with the Preferred Reporting Items for Systematic Reviews and Meta-Analyses (PRISMA) guidelines. We additionally extracted statistics from primary studies to calculate pooled effect sizes for different outcome categories and to perform moderator analyses within meta-analyses. Ethical approval was not obtained as this was a secondary analysis of published data.

Eligibility criteria

Criteria for study selection are specified in Table 1 according to the PICOS (patients, interventions, comparators, outcomes, study designs) framework. ⁵⁴ The population of interest was primarily patients receiving specialized palliative care. By narrowing our search to brief interventions in

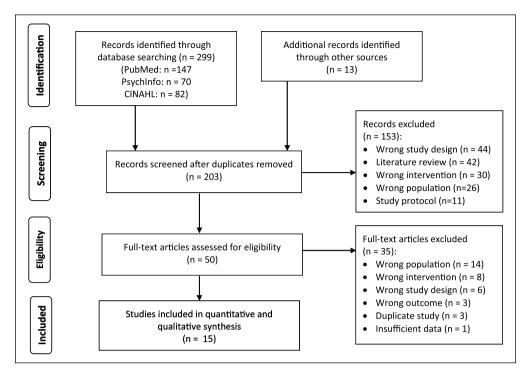


Figure 1. Flow diagram of study selection.

this field, we wanted to ensure that our findings would apply to end-of-life care situations. As stated above we defined a brief intervention by a maximum session number of four and a contact period of less than 21 days. Patients were to receive specialized palliative treatment in either an inpatient or an outpatient setting. Since patients with nonmalignant diseases are still rare in palliative care settings in many countries,⁵² we excluded studies with a majority of non-cancer patients (>50%). We thereby wanted to provide high comparability between the included studies, as the requirements may differ substantially in, for example, specialized care institutions for patients with HIV or dementia. To be defined as a "psychosocial" intervention, sessions needed to be provided by a trained therapist or nurse in contrast to, for example, prerecorded exercises. Examples are given in Table 1. Therapies that primarily relied on a physical or sensory mechanism (e.g. physiotherapy, massages, aromatherapy) were excluded. Studies had to be either randomized or non-randomized controlled clinical trials and thus had to compare results to a control group. Studies were excluded if they compared two equal psychosocial interventions with no additional control condition. We searched for studies reporting treatment effects on quality of life, emotional distress, existential distress, and related constructs.

Literature search

We searched the following electronic databases for primary studies: PubMed, PsycINFO, and CINAHL. The following

terms were combined to search titles and abstracts within the respective database:

(palliative OR end-of-life OR terminal cancer OR hospice) AND (psychosocial OR psychotherap* OR psychosocial OR mind-body OR yoga OR meaning-centered OR meditation OR cognitive-behavi* OR dignity therapy OR life review OR music therapy OR art therapy OR psychologic* OR mindful) AND (random* OR rct OR controlled trial OR cct OR clinical trial) AND (depression OR quality of life OR distress OR well-being OR anxiety)

In addition, we screened the reference lists of relevant systematic reviews and primary studies and hand-searched the latest issues of scientific journals in the field of palliative care. The literature search was conducted in December 2017. We could only include studies published in English or German language.

Study selection, data extraction, and risk of bias assessment

Basic information on authors, titles, and abstracts of all possibly relevant studies was entered into Rayyan, a webbased tool for systematic reviews.⁵⁶ After removal of duplicates, all abstracts were screened independently by two researchers and discrepancies were resolved by discussion. In case of study exclusion, we documented the most prominent reason (see Figure 1).

We developed a coding sheet that contained information on all data to be extracted from primary studies in accordance with the PICOS domains: general information

(authors, year, country, publication type), patients (age, sex, diagnoses, setting), intervention (name, description, duration, number of sessions), comparator (type of control group), outcomes (data source, constructs, instruments, measurement times, means, standard deviations, sample size), and study design (randomized clinical trial or controlled clinical trial). Outcome data were again coded dually.

The latter domain also contained the Cochrane Risk of Bias Assessment Tool for evaluation of study quality. As some of the quality criteria (e.g. blinding of participants and personnel) are hard to be transferred to psychosocial interventions, we adhered to the recommendations on the usage of this tool in psychotherapy research.⁵⁷ Two authors independently rated the risk of bias for each of the included studies and discussed and resolved discrepancies. We did not use alternative scales for non-randomized trials as we wanted the risk of selection bias in these studies to be represented in the data.

If important information was not reported in the publication, the corresponding authors were personally contacted by e-mail. In case the corresponding author did not respond or could not provide the missing information, the study was excluded.

Statistical analysis

Our aim was to statistically synthesize the available data by means of separate meta-analyses for each outcome category (quality of life, emotional distress, existential distress). To avoid dependencies within these categories, we followed a data-driven approach to decide which instrument to choose, if, for example, multiple quality of life measures were reported in one study, that is, we documented all multiple effect sizes falling within one of the three categories and created a hierarchy based on the total number of studies reporting the instrument. If more than one psychosocial intervention was compared to a control group in one study, we included both if the samples were independent.

We then followed the approach by Morris⁵⁸ to calculate standardized mean change differences as the appropriate effect sizes for pretest–posttest–control group designs. Contrary to common practice, this formula does not neglect baseline differences between groups and is therefore recommended.⁵⁹ As sample sizes are often low and not all studies implement proper methods of randomization in palliative care research, it is likely that such neglect would lead to biased results. Since pretest–posttest correlations are required for the calculation of sampling variance in standardized mean change differences, we estimated a correlation coefficient for quality of life, emotional distress, and existential distress based on two of our own former datasets.^{60,61} This estimate was then applied to all studies within the outcome category. The

calculated effect size can be considered a variation of Cohen's d and therefore classified as small (d = 0.2-0.5), medium (d = 0.5-0.8), or large (d > 0.8).⁶²

All subsequent meta-analytic calculations were performed using the "metafor" package in R.55 For each effect size, we calculated a 95% confidence interval (CI). We chose a mixed-effects model for data synthesis as it seemed unlikely that effects based on different interventions, measurement instruments, and study designs would stem from one true population parameter. Heterogeneity was assessed with the Q-test and I2 statistic, which we then tried to explain in meta-regression by testing the following moderators: type of setting (inpatient vs outpatient/mixed), type of intervention (life review/meaning-centered vs others), number of sessions (1 to 4), type of control (active control vs standard care), and type of measurement instrument. We visually inspected funnel plots to get an idea of the presence of a potential publication bias and then calculated Egger's regression test for funnel plot asymmetry.⁶³ Graphical outputs of various model diagnostics (e.g. standardized residuals, Cook's distance) were analyzed simultaneously to identify outliers and influential studies. If we observed a pattern of deviation for a certain effect, this case was deleted and sensitivity analysis was performed. Type I error probability was set at α = 0.05.

Results

Study selection

Figure 1 shows the results of our literature search. Electronic search resulted in 299 records. Additionally, 13 studies identified by hand were considered relevant. After duplicates were removed, 203 abstracts were screened. Of those, 153 were excluded as they did not meet the eligibility criteria (reasons are listed in Figure 1). Of these, one study was excluded due to insufficient data reporting and non-response of the corresponding author to our request. Authors of three other studies did provide additional data. This led to full-text assessment of 50 studies, of which 15 were finally included in the analysis.

Study characteristics

Table 2 summarizes the characteristics of the included studies according to the PICOS framework.⁵⁴ These 15 studies reported the effects of 17 psychosocial interventions. As noted above, we included a maximum of one effect size per outcome category and intervention, resulting in a total of 36 effect sizes (10 on quality of life, 15 on emotional distress, and 11 on existential distress). The included studies were all published in peer-reviewed journals between 2003 and 2018 and comprised a total sample size of N = 1248. They were conducted in Northern

Table 2. Study characteristics.

| Study | Patients | Intervention | Control group | Outcomes | Study design |
|--|--|--|--|---|--------------|
| Ando et al. ²¹ | Inpatient palliative care, all terminal cancer, <i>N</i> = 68 | Short-term life review; two sessions, 30–60 min | Standard care + general support | EMD: HADS, EXD: FACIT-SP | RCT |
| Chochinov et al. ²⁰ | Inpatient and outpatient palliative and hospice care, 12 non-cancer patients, $N = 3.26$ | Dignity therapy, 2. Client-centered care; three sessions, 30 min | Standard care | QOL: single-item scale, EMD: HADS (depression), EXD: FACIT-SP | RCT |
| Duggleby et al. ⁶⁴ | Outpatient palliative care, six noncancer patients, $N = 53$ | Living with hope program, two sessions, time unclear | Standard care | QOL: MQOL, EXD: HHI | RCT |
| Hall et al. ⁶⁵ | Hospital-based palliative care, all advanced cancer, N = 45 | Dignity therapy; two sessions, time unclear | Standard care | QOL: two-item scale, EMD: HADS, EXD: HHI | RCT |
| Hilliard ⁶⁶ | Hospice care, all terminal cancer, $N = 80$ | Music therapy; two sessions, time unclear | Standard care | QOL: HQLI-R (overall), EMD: HQLI-R (psycho-physiological), EXD: HQLI-R (social/spiritual) | RCT |
| Horne-Thompson and Grocke ⁶⁷ | Inpatient palliative care, one non- cancer patient, $N = 25$ | Music therapy; one session, 20–40 min | Standard care + volunteer visit | EMD: ESAS (anxiety item) | RCT |
| Juliao et al. ⁶⁸ | Inpatient palliative care, six noncancer patients, $N = 80$ | Dignity therapy; three sessions, 30–60 min | Standard care | EMD: HADS (depression) | RCT |
| Lloyd-Williams et al. ⁶⁹ | Hospice day unit, all advanced cancer, $N = 57$ | Focused narrative intervention; one session, 25–60 min | Standard care | EMD: PHQ-9 | RCT |
| Mok et al. ⁷⁰ | Inpatient oncology ward (no curative treatment), all advanced cancer, $N = 84$ | Meaning of Life Intervention; two sessions, 30–60 min | Standard care | QOL: single-item, EMD: QOLC-E (negative emotions), EXD: QOLC-E (existential distress) | RCT |
| Ng et al. ⁷¹ | Inpatient palliative care, all advanced cancer, $N = 60$ | Mindful breathing; one session, 5 min | Standard care + normal listening | QOL: distress thermometer | RCT |
| Domingo et al. ⁷² | Inpatient palliative care, advanced cancer, $N = 68$ | Music therapy, four sessions, 30–45 min | Standard care | QOL: single-item, EMD: HADS | CCT |
| Steinhauser et al. ⁷³ | Inpatient and outpatient palliative and hospice care, 34 non-cancer, $N = 82$ | Outlook intervention; three sessions, 45–60 min | Standard care | EMD: CESD, EXD: QOLC-E (existential distress) | RCT |
| Vuksanovic et al. ⁷⁴ | Inpatient and home-based palliative care, two non-cancer patients, $N = 56$ | Dignity therapy, 2. Life review; two sessions, 60 min | Standard care | EMD: FACT-G (emotional well-being), EXD: Brief Measure of Generativity | RCT |
| Warth et al. ⁶⁰ | Inpatient palliative care, two noncancer patients, $N = 84$ | Music therapy; two sessions, 30 min | Standard care + prerecorded mindfulness exercise | QOL: single-item, EMD: QLQ C15- PAL (emotional) | RCT |
| Xiao et al. ⁷⁵ | Home-based hospice care, advanced cancer, <i>N</i> = 80 | Life review; three sessions, time unclear | Standard care | QOL: single-item, EMD: QOLC-E (negative emotions), EXD: QOLC-E (existential distress) | RCT |

QQL: quality of life; EMD: emotional distress; EXD: existential distress; HADS: Hospital Anxiety and Depression Scale; FACIT-SP: Functional Assessment of Chronic Illness Therapy—Spiritual Well-Being; HHI: Herth Hope Index, HQL-R: Acade Quality of Life Concerns in the End-of-Life; CESD: Center for Epidemiological Studies Depression; HACIT-G: Functional Assessment of Cancer Therapy: General; QLQ C15-PAL: Quality of Life Questionnaire for Palliative Care; RCT: randomized controlled trial; CCT: controlled clinical trial.

Table 3. Risk of bias assessment.

| Study | RAND | ALLO | BLPP | BLOA | INCDAT | SELREP |
|---|---------|---------|---------|---------|---------|---------|
| Ando et al. ²¹ | Unclear | Low | High | High | High | Unclear |
| Chochinov et al. ²⁰ | Low | Low | High | Low | High | Low |
| Domingo et al. ⁷² | High | High | High | High | Unclear | Unclear |
| Duggleby et al. ⁶⁴ | Unclear | Unclear | High | High | High | Unclear |
| Hall et al. ⁶⁵ | Low | Low | High | High | High | Low |
| Hilliard ⁶⁶ | Unclear | Unclear | High | High | Unclear | Unclear |
| Horne-Thompson and Grocke ⁶⁷ | Low | Low | Unclear | High | High | Unclear |
| Juliao et al. ⁶⁸ | Low | Low | High | High | High | Unclear |
| Lloyd-Williams et al.69 | Unclear | Low | High | High | High | Unclear |
| Mok et al. ⁷⁰ | Low | Low | High | High | High | Unclear |
| Ng et al. ⁷¹ | Unclear | Unclear | Unclear | Unclear | Low | Unclear |
| Steinhauser et al. ⁷³ | Unclear | Unclear | Unclear | Low | High | Unclear |
| Vuksanovic et al. ⁷⁴ | Low | Low | High | High | High | Unclear |
| Warth et al. ⁶⁰ | Low | Low | Unclear | High | Low | Low |
| Xiao et al. ⁷⁵ | Low | Unclear | High | Low | Low | Unclear |

RAND: random sequence generation; ALLO: allocation concealment; BLPP: blinding of participants and personnel; BLOA: blinding of outcome assessor; INCDAT: incomplete data; SELREP: selective reporting.

America,^{20,64,66,73} Asia,^{21,70,71,75} Europe,^{60,65,68,69,72} and Australia.²⁰

Mean age of patients ranged from 47 to 75 years and the percentage of female patients varied between 34% and 71%. A total of ten studies^{21,60,65–68,70–72,75} were conducted in an inpatient palliative care setting and five^{20,64,69,73,74} recruited participants from outpatient, home-based, or mixed settings. One study⁷² was a nonrandomized controlled trial, and all others^{20,21,60,64–71,73–75} were randomized trials. Eight^{64–66,69,70,72,73} compared their results to standard care, while four studies^{21,60,67,71,75} used an additional active control treatment. Three studies^{20,74,76} implemented a three-arm design, for which we compared each psychosocial intervention to the standard care control group.

The most frequently used interventions were dignity therapy, ^{20,65,68,74} music therapy, ^{60,66,67,72} and other life review^{21,74,75} and meaning-based techniques, ^{69,70,73} with a median frequency of two sessions. Session duration ranged from 20 to 90 min. Eight interventions^{20,21,64,65,68,70,74,75} created some sort of legacy with or for the patient (e.g. transcript, album, audiotape).

Risk of bias assessment

Table 3 presents the results of the risk of bias assessment.⁵⁷ Overall, the methodological quality of the primary studies was low. Only 4 out of 15 studies were rated a low risk of bias in three or more domains. However, risk of selection bias was high in only one non-randomized study.⁷² All other studies either implemented proper methods of randomization and allocation concealment or did not provide sufficient information. Risk of performance bias was generally high in all studies. Although

participants were blinded to the study hypotheses in some studies, none implemented measures of expectancy as recommended in the guidelines.⁵⁷ Outcome assessor blinding to reduce the likelihood of detection bias was performed in only three studies.^{20,73,75} As expected in palliative care research, attrition bias was a severe issue in the majority of studies, but only two^{60,75} performed an intention-to-treat analysis, and one study did not experience any patient drop-out due to a very short intervention duration.⁷¹ None of the trials were rated a high risk of reporting bias. However, for only three studies,^{20,60,65} we could find a published study protocol referring to predefined outcomes.

Meta-analysis on quality of life

Nine studies reported k = 10 relevant effects of psychosocial interventions on quality of life. Eight effect sizes were based on single- or two-item scales, while two were summary scores of comprehensive questionnaires. Six comparisons indicated superiority of the psychosocial interventions, while four effect sizes did not differ significantly from zero.

A random-effects model revealed a statistically significant, medium-sized overall effect of d=0.73 (CI = 0.15 to 1.30, p=0.02) in favor of the psychosocial interventions. There was significant heterogeneity among individual effects (Q=67.48, p<0.01, $I^2=91\%$). Meta-regression did not find any potential moderator to significantly explain variance across studies (all p>0.05). Egger's test indicated a high likelihood of funnel plot asymmetry (t=4.23, p<0.01). Finally, inspection of model diagnostics led to the identification of two highly influential studies^{72,75} with very large effect sizes (d=1.82 and d=2.61).

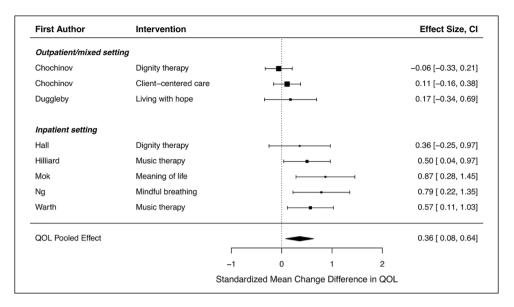


Figure 2. Forest plot for quality of life (after exclusion of two outliers). Cl: 95% confidence interval; QOL: quality of life.

Exclusion of the two studies resulted in a small, but significant overall effect again supporting the superiority of psychosocial interventions (d=0.36, CI = 0.08 to 0.64, p=0.02). In total, 60% of the total variability was due to heterogeneity ($I^2=60\%$, Q=17.23, p=0.02). Effect sizes were significantly stronger for interventions provided in an inpatient palliative care setting (d=0.61) than for outpatient/mixed settings (d=0.04; t=-5.26, p=0.002). The inclusion of this moderator accounted for all residual heterogeneity ($I^2=0\%$; Q=3.07, p=0.80). Egger's regression test did no longer indicate a statistically significant risk for publication bias (t=0.92, p=0.40). Figure 2 depicts the effect sizes and confidence intervals for the final model after exclusion of the two outliers and separate for the categories of the significant moderator "setting."

Meta-analysis on emotional distress

We could extract k=15 effect sizes from 13 trials on the reduction of emotional distress. The most frequently used questionnaires were the Hospital Anxiety and Depression Scale (HADS; total, depression, or anxiety score, k=6), Functional Assessment of Cancer Therapy: General (FACT-G; emotional well-being scale, k=2), and the Quality-of-Life Concerns in the End-of-Life (QOLC-E; negative emotions scale, k=2). Six single effect sizes were statistically significant favoring the psychosocial intervention, while the CIs of nine effects included zero (Figure 3).

The pooled effect was medium-sized with d = -0.51 (CI = -0.77 to -0.26, p < 0.01), indicating a significantly stronger reduction of emotional distress through psychosocial interventions in comparison to the control conditions. The included effects were heterogeneous

(Q = 52.01, p < 0.01, I^2 = 73%), which we could not explain through inclusion of potential moderators (all p > 0.05). There was no evidence for funnel plot asymmetry (t = -1.80, p = 0.09) or influential studies in the data on emotional distress.

Meta-analysis on existential distress

Nine studies examined the effects of k=11 psychosocial interventions on existential distress using the Functional Assessment of Chronic Illness Therapy—Spiritual Well-Being (FACIT-SP; k=3), Herth Hope Index (HHI; k=2), Quality-of-Life Concerns in the End-of-Life (QOLC-E; existential distress scale, k=2), or other scales (k=4). The CIs of k=4 effect sizes differed significantly from zero.

The pooled effect was statistically significant with d=-0.50 (CI = -0.84 to -0.14, p=0.01), indicating stronger reductions in existential distress for psychosocial interventions. Effect sizes were again highly heterogeneous (Q=49.58, p<0.01, $I^2=79\%$) and asymmetrically distributed (t=-2.83, p=0.02). While none of the proposed moderators could explain this variability, one very large effect size (d=-1.42) 21 was identified as highly influential on the overall results.

Exclusion of this outlier led to a small, but significant overall effect of d = -0.40 (CI = -0.71 to -0.07, p = 0.02). The remaining heterogeneity could be explained by the moderator "measurement instrument" (Q = 8.00, p < 0.24, $I^2 = 0\%$). As shown in Figure 4, reductions in existential distress were significantly stronger for scales other than the FACIT-SP (F = 6.46, p = 0.03). Regression test no longer indicated funnel plot asymmetry (t = -0.88, p = 0.42).

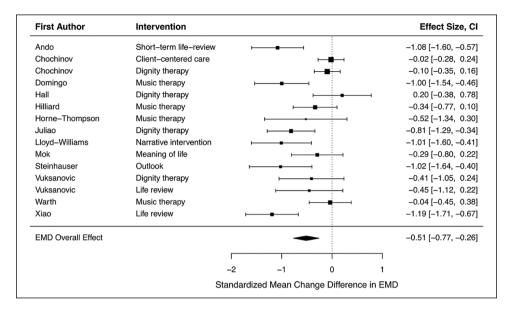


Figure 3. Forest plot for emotional distress. CI: 95% confidence interval; EMD: emotional distress.

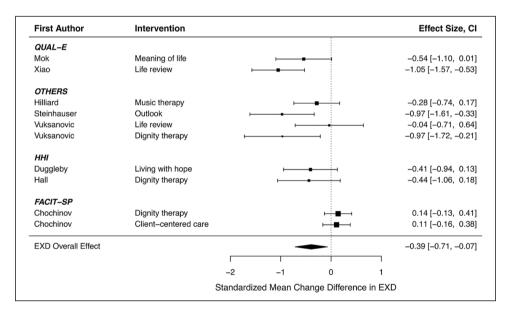


Figure 4. Forest plot for existential distress (after exclusion of one outlier). CI: 95% confidence interval; EXD: existential distress.

Discussion

In this study, we performed a systematic literature search to identify randomized and non-randomized controlled trials examining the effects of brief psychosocial interventions on quality of life, emotional distress, and existential distress. We thereby defined a "brief" intervention as one that would rely on a maximum number of four sessions and treatment duration of less than 21 days. Abstract and full-text screening led to the inclusion of 15 studies, which reported the effects of k = 17 interventions.

Magnitude of pooled effects

Beneficial effects of psychosocial interventions were identified on all three outcome domains (quality of life, emotional distress, existential distress), and all were statistically significant. The initially medium-sized, but highly heterogeneous effect on quality of life was reduced to a small, but better interpretable effect (d = 0.36) after the exclusion of two potential outliers. Regarding the reduction of emotional distress, we found a medium-sized, pooled effect (d = -0.51) in favor of psychosocial

interventions. The initial calculation of the pooled effect on existential distress was again possibly biased by one outlier. Exclusion of this study led to a small overall effect (d = 0.40), indicating that the included interventions were significantly more capable of reducing existential suffering than the corresponding control conditions.

Thus, evidence supports the use of psychosocial interventions in palliative care, as they effectively improve quality of life and reduce emotional and existential distress. Particularly, these results are clinically relevant for end-of-life care, as we included only brief interventions that were assumed to be feasible in such a setting. The observed effects on quality of life and existential distress were small, and the magnitude for emotional distress just passed the threshold of a medium effect size. These findings are in line with previous research. 25,40,42 Although these effects may seem rather weak at first glance, several arguments need to be taken into consideration: first, our chosen statistical approach compared differences in preto-post change between the experimental and control groups. This is a more conservative method than the common post-score-only comparison, which, in general, may lead to larger, but also more biased results.⁷⁷ Second, regarding the restriction in treatment sessions, very large effect sizes would be unrealistic to achieve. Third, smallto medium-sized effects may very well be substantial as they were measured on clinical outcomes highly relevant in palliative end-of-life care (quality of life, emotional distress, existential distress). There is reason to assume that the interventions may be capable of promoting clinically meaningful improvements in at least some groups of individuals, considering results from qualitative⁷⁸ or auxiliary analyses.⁶⁰ Finally, the exclusion of outliers in our final models further decreased the magnitude of pooled effects. This was again a deliberate decision in favor of the most conservative approach, while we cannot rule out that the excluded original studies produced very strong, but valid effects.

Moderating variables

The most frequently used methods in the included studies were dignity therapy, life review, meaning-based interventions, and music therapy. Interestingly, the type of intervention did not explain any variance in the observed effects on any outcome. Hence, we did not find any intervention to be superior or inferior to others. It is possible, however, that the data-driven categorization (life review/meaning-based interventions vs others) and the limited number of studies might be responsible for the lack of moderating effects.

The observed effects on quality of life were stronger if study sites were restricted to inpatient care. The inclusion of outpatient or other recruiting centers may probably have led to heterogeneous samples. The setting of, for example, an inpatient palliative care ward may facilitate standardization of procedures and reduce the number of confounding variables regarding the definition of "standard care." The beneficial effects of psychosocial interventions on existential distress were smaller in studies using the FACIT-SP as an outcome. This is surprising, as the scale is a frequently used and validated self-report measure for spiritual well-being.⁷⁹ It could be that the FACIT-SP is not sensitive to change produced by psychosocial interventions.²⁰ However, this seems less likely considering that the excluded study by Ando et al.²¹ also used the FACIT-SP and found a very large effect size.

For both of the above-mentioned moderators, we need to take an alternative explanation into account. That is, both meta-regressions were influenced by data-driven categorization and the exclusion of outliers. Unintentionally, this led to a situation, where effect sizes from one very powerful study with weak results (Chochinov et al.20) were compared to the majority of studies, which had less statistical power but larger effects. Thus, the identification of significant moderators could be biased by a methodological artifact. Contrariwise, these findings may help understand why the well-powered study by Chochinov et al.20 found null effects, whereas life review techniques in other studies were partly more effective.25 While the Chochinov study showed a high methodological quality in general (Table 3), the trial was also conducted in three different countries and recruited patients from different hospital and community settings. As in other recently published international, multicenter studies,80 difficulties to create a homogeneous sample and to standardize procedures may have limited internal validity. Moreover, the authors suggest the selection of possibly inappropriate outcomes (e.g. FACIT-SP) as one reason for the lack of significant effects in their study.

The number of sessions alone did not predict any differences between the studies. This is not surprising, as a maximum of four was defined as an eligibility criterion and the majority of interventions were homogeneous in this regard, offering two or three sessions (Table 2). Nor the distinction between active control treatments and standard care did explain any variance. Only four studies^{21,60,67,71} implemented active control conditions and none of them measured effects on all outcome domains, reducing statistical power to detect any moderating influence.

Strengths and limitations

The major strength of this study is its high relevance for clinical practice in end-of-life care. Contrary to previous reviews and meta-analyses, we focused explicitly on interventions that could be offered to patients nearing the end of their lives and receiving specialized palliative care. Thus, our analyses identified psychosocial interventions

that are effective in improving highly relevant health outcomes to this patient population (i.e. quality of life, emotional distress, existential distress). Moreover, we offer a conclusive and sound methodological approach for our data synthesis. Effect size calculations accounted for possible baseline differences, and the robustness of the random-effects models was tested in sensitivity analyses. Personal contact to authors helped to complete data extraction if important information was not reported in the publication. We are therefore confident to have included all available data meeting the eligibility criteria, which the analysis on publication bias confirmed.

This study also faces a number of limitations. First, the validity of our findings may be restricted by the generally low methodological quality of the primary studies, as we observed a high risk of performance, detection, and attrition bias across studies. Second, 15 studies with a total sample size of N = 1248 were eligible for inclusion, which we perceived as a reasonable number to perform metaanalysis. As not all outcomes were assessed in each of the primary studies, meta-regression analysis may still have been underpowered. In addition, although some of the studies used the same measuring instruments, the variety of measures concerning our target criteria might account for a minor decrease in comparability between studies. Finally, we chose to not include data on follow-up assessments. While the question on the perpetuation of effects is important, initial screening revealed that only a very limited number of studies were able to provide this information.

Conclusion

This study offers a meta-analytic synthesis of evidence available on the effects of psychosocial palliative care. A vivid discourse in this literature underpins a growing awareness for the importance of psychological, social, and spiritual needs accompanying a terminal illness. Therefore, psychosocial techniques apt for the work in palliative care have been developed recently. These include dignity therapy and related life review or meaning-based interventions, mindfulness, and creative artsbased therapies. Our meta-analysis showed brief psychosocial interventions that rely on a small number of sessions to be effective in improving quality of life and in reducing emotional distress and existential suffering. Hence, such interventions should be offered to patients nearing the end of their lives, if they express psychosocial or spiritual needs.

The present summary of evidence also revealed methodological biases in many of the primary studies. In order to further improve the evidence in this field, future studies may particularly include a documented plan to handle missing data and an a priori definition of primary and secondary outcomes, preferably published in a study protocol.

Acknowledgements

We would like to thank Sophie Krebs, Lisa Hermann, and Marie Wieschen for helping us to collect and code the studies. M.W. and J.K. drafted the article. C.A.-R., F.K., H.B., and B.D. critically revised the manuscript for important intellectual content. All authors made substantial contributions to the concept of this work. All authors approved the version to be published. M.W. and J.K. contributed equally.

Declaration of conflicting interests

The author(s) declared the following potential conflicts of interest with respect to the research, authorship, and/or publication of this article: We acknowledge that the three authors (M.W., J.K., H.J.B.) were previously involved as investigators in one of the primary studies included in this meta-analysis.

Funding

The author(s) disclosed receipt of the following financial support for the research, authorship, and/or publication of this article: M.W. was supported by the Physician-Scientist Program of the Medical Faculty at Heidelberg University. The studies of M.W., J.K., and H.J.B. in the field of psychosocial therapies in palliative care received funding from the "H.W. & J. Hector Stiftung" and by "Sonnen-Blau. Gemeinnützige Morgott-Schupp-Stiftung für frühkindliche Erziehung und Palliativversorgung."

ORCID ID

Marco Warth (D) https://orcid.org/0000-0003-3277-5516

References

- Diaz-Frutos D, Baca-Garcia E, Garcia-Foncillas J, et al. Predictors of psychological distress in advanced cancer patients under palliative treatments. Eur J Cancer Care 2016; 25(4): 608–615.
- Steinhauser KE, Christakis NA, Clipp EC, et al. Factors considered important at the end of life by patients, family, physicians, and other care providers. JAMA 2000; 284(19): 2476–2482.
- Rainbird K, Perkins J, Sanson-Fisher R, et al. The needs of patients with advanced, incurable cancer. Br J Cancer 2009; 101(5): 759–764.
- Grossman CH, Brooker J, Michael N, et al. Death anxiety interventions in patients with advanced cancer: a systematic review. *Palliat Med* 2018; 32(1): 172–184.
- Uitterhoeve RJ, Vernooy M, Litjens M, et al. Psychosocial interventions for patients with advanced cancer—a systematic review of the literature. Br J Cancer 2004; 91(6): 1050–1062.
- Mehnert A, Vehling S, Hocker A, et al. Demoralization and depression in patients with advanced cancer: validation of the German version of the demoralization scale. *J Pain* Symptom Manage 2011; 42(5): 768–776.
- McClement S, Chochinov HM, Hack T, et al. Dignity therapy: family member perspectives. J Palliat Med 2007; 10(5): 1076–1082.
- Bausewein C, Roller R and Volz R. Konzept der Palliativmedizin. In: Bausewein C, Roller R and Volz R (eds) Leitfaden Palliative Care: Palliativmedizin und

- Hospizbetreuung. München: Urban und Fischer, 2010, pp. 1–56.
- 9. Husebø S and Klaschik E. *Palliativmedizin*. 5th ed. Berlin; Heidelberg: Springer, 2009.
- Rodin G. Research on psychological and social factors in palliative care: an invited commentary. *Palliat Med* 2013; 27(10): 925–931.
- World Health Organization. WHO definition of palliative care, http://www.who.int/cancer/palliative/definition/en (2015, accessed 20 April 2015).
- 12. Rome RB, Luminais HH, Bourgeois DA, et al. The role of palliative care at the end of life. *Ochsner J* 2011; 11(4): 348–352.
- 13. Krau SD. The difference between palliative care and end of life care: more than semantics. *Nurs Clin North Am* 2016; 51(3): ix–x.
- Von Blanckenburg P and Leppin N. Psychological interventions in palliative care. *Curr Opin Psychiatry* 2018; 31(5): 389–395.
- Leitlinienprogramm Onkologie. Palliativmedizin für Patienten mit einer nicht heilbaren Krebserkrankung, Langversion 1.0. http://leitlinienprogramm-onkologie.de/ Palliativmedizin.80.0.html (2015, accessed 4 July 2015).
- Deutsche Gesellschaft für Psychiatrie und Psychotherapie PuN. Weltkrebstag: psychoonkologische Versorgungsangebote stärken, https://www.dgppn.de/presse/pressemitteilungen/ pressemitteilungen-2016/weltkrebstag.html (2016, accessed 20 July 2016).
- Korczak D, Wastian M and Schneider M. Music therapy in palliative setting. GMS Health Technol Assess 2013; 9: 1–6.
- 18. Forsman AK, Nordmyr J and Wahlbeck K. Psychosocial interventions for the promotion of mental health and the prevention of depression among older adults. *Health Promot Int* 2011; 26(Suppl. 1): i85–i107.
- Kumar S, Morse M, Zemenides P, et al. Psychotherapies for psychological distress in the palliative care setting. Psychiatr Ann 2012; 42: 133–137.
- Chochinov HM, Kristjanson LJ, Breitbart W, et al. Effect of dignity therapy on distress and end-of-life experience in terminally ill patients: a randomised controlled trial. *Lancet Oncol* 2011; 12(8): 753–762.
- Ando M, Morita T, Akechi T, et al. Efficacy of short-term life-review interviews on the spiritual well-being of terminally ill cancer patients. *J Pain Symptom Manage* 2010; 39(6): 993–1002.
- Breitbart W, Rosenfeld B, Gibson C, et al. Meaning-centered group psychotherapy for patients with advanced cancer: a pilot randomized controlled trial. *Psychooncology* 2010; 19(1): 21–28.
- 23. Rosenfeld B, Saracino R, Tobias K, et al. Adapting meaning-centered psychotherapy for the palliative care setting: results of a pilot study. *Palliat Med* 2017; 31(2): 140–146.
- 24. Chochinov HM, Hack T, Hassard T, et al. Dignity and psychotherapeutic considerations in end-of-life care. *J Palliat Care* 2004; 20(3): 134–142.
- 25. Wang CW, Chow AY and Chan CL. The effects of life review interventions on spiritual well-being, psychological distress, and quality of life in patients with terminal or advanced cancer:

- a systematic review and meta-analysis of randomized controlled trials. *Palliat Med* 2017; 31(10): 883–894.
- Fitchett G, Emanuel L, Handzo G, et al. Care of the human spirit and the role of dignity therapy: a systematic review of dignity therapy research. BMC Palliat Care 2015; 14: 8.
- Keall RM, Clayton JM and Butow PN. Therapeutic life review in palliative care: a systematic review of quantitative evaluations. J Pain Symptom Manage 2015; 49(4): 747–761.
- Martinez M, Arantzamendi M, Belar A, et al. "Dignity therapy," a promising intervention in palliative care: a comprehensive systematic literature review. *Palliat Med* 2017; 31(6): 492–509.
- 29. Guerrero-Torrelles M, Monforte-Royo C, Rodriguez-Prat A, et al. Understanding meaning in life interventions in patients with advanced disease: a systematic review and realist synthesis. *Palliat Med* 2017; 31(9): 798–813.
- German Music Therapy Society. Definition, www.musiktherapie.de (2015, accessed 20 April 2015).
- 31. Munro S and Mount B. Music therapy in palliative care. *Can Med Assoc J* 1978; 119: 1029–1034.
- 32. Körber A. Musiktherapie. *Psychotherapeut* 2013; 58: 79–
- Warth M, Koenig J, Keßler J, et al. Musiktherapie in der palliativmedizinischen Versorgung: Gegenwärtiger Stand und aktuelle Entwicklungen. Musikther Umsch 2014; 35: 261– 274
- 34. Salmon D. Music therapy as psychospiritual process in palliative care. *J Palliat Care* 2001; 17(3): 142–146.
- O'Callaghan CC, McDermott F, Michael N, et al. "A quiet still voice that just touches": music's relevance for adults living with life-threatening cancer diagnoses. Support Care Cancer 2014; 22(4): 1037–1047.
- Wlodarczyk N. The effect of music therapy on the spirituality of persons in an in-patient hospice unit as measured by self-report. J Music Ther 2007; 44(2): 113–122.
- Magill L. The meaning of the music: the role of music in palliative care music therapy as perceived by bereaved caregivers of advanced cancer patients. Am J Hosp Palliat Care 2009; 26(1): 33–39.
- 38. Magill L. The spiritual meaning of pre-loss music therapy to be eaved caregivers of advanced cancer patients. *Palliat Support Care* 2009; 7(1): 97–108.
- O'Callaghan C, McDermott F, Hudson P, et al. Sound continuing bonds with the deceased: the relevance of music, including preloss music therapy, for eight bereaved caregivers. *Death Stud* 2013; 37(2): 101–125.
- 40. Bradt J and Dileo C. WITHDRAWN: music therapy for end-of-life care. *Cochrane Database Syst Rev* 2014; 3: CD007169.
- Warth M, Kessler J, Koenig J, et al. Methodological challenges for music therapy controlled clinical trials in palliative care. Nordic J Music Ther 2015; 24: 344–371.
- 42. McConnell T, Scott D and Porter S. Music therapy for endof-life care: an updated systematic review. *Palliat Med* 2016; 30(9): 877–883.
- Kabat-Zinn J. Wherever you go, there you are: mindfulness meditation in everyday life. New York: Hyperion Books, 1994.

44. Grossman P, Niemann L, Schmidt S, et al. Mindfulness-based stress reduction and health benefits. *J Psychosom Res* 2004; 57(1): 35–43.

- Hofmann SG, Sawyer AT, Witt AA, et al. The effect of mindfulness-based therapy on anxiety and depression: a meta-analytic review. J Consult Clin Psychol 2010; 78(2): 169–183.
- 46. Shennan C, Payne S and Fenlon D. What is the evidence for the use of mindfulness-based interventions in cancer care? A review. *Psychooncology* 2011; 20(7): 681–697.
- 47. Zainal NZ, Booth S and Huppert FA. The efficacy of mindfulness-based stress reduction on mental health of breast cancer patients: a meta-analysis. *Psychooncology* 2013; 22(7): 1457–1465.
- Lengacher CA, Reich RR, Paterson CL, et al. The effects of mindfulness-based stress reduction on objective and subjective sleep parameters in women with breast cancer: a randomized controlled trial. *Psychooncology* 2015; 24(4): 424–432.
- Beng TS, Chin LE, Guan NC, et al. Mindfulness-based supportive therapy (MBST): proposing a palliative psychotherapy from a conceptual perspective to address suffering in palliative care. Am J Hosp Palliat Care 2015; 32(2): 144–160
- Latorraca COC, Martimbianco ALC, Pachito DV, et al. Mindfulness for palliative care patients. Systematic review. Int J Clin Pract. Epub ahead of print 6 November 2017. DOI: 10.1111/jjcp.13034.
- McConnell T and Porter S. Music therapy for palliative care: a realist review. *Palliat Support Care* 2017; 15(4): 454–464.
- 52. Ostgathe C, Alt-Epping B, Golla H, et al. Non-cancer patients in specialized palliative care in Germany: what are the problems. *Palliat Med* 2011; 25(2): 148–152.
- 53. Fan SY, Lin WC and Lin IM. Psychosocial care and the role of clinical psychologists in palliative care. *Am J Hosp Palliat Care* 2015; 32(8): 861–868.
- 54. Liberati A, Altman DG, Tetzlaff J, et al. The PRISMA statement for reporting systematic reviews and meta-analyses of studies that evaluate healthcare interventions: explanation and elaboration. *BMJ* 2009; 339: b2700.
- 55. Viechtbauer W. Conducting meta-analyses in R with the metafor package. *J Stat Softw* 2010; 36: 1–48.
- Ouzzani M, Hammady H, Fedorowicz Z, et al. Rayyan—a web and mobile app for systematic reviews. Syst Rev 2016; 5(1): 210.
- Munder T and Barth J. Cochrane's Risk of Bias Tool in the context of psychotherapy outcome research. *Psychother Res* 2018; 28: 347–355.
- Morris SB. Estimating effect sizes from pretest-posttestcontrol group designs. *Organ Res Meth* 2008; 11: 364– 386.
- Rubio-Aparicio M, Marin-Martinez F, Sanchez-Meca J, et al. A methodological review of meta-analyses of the effectiveness of clinical psychology treatments. *Behav Res Meth* 2018; 50: 2057–2073.
- Warth M, Kessler J, Hillecke TK, et al. Music therapy in palliative care—a randomized controlled trial to evaluate effects on relaxation. Dtsch Arztebl Int 2015; 112: 788–794.

- Warth M, Kessler J, van Kampen J, et al. "Song of Life": music therapy in terminally ill patients with cancer. BMJ Support Palliat Care 2018; 8: 167–170.
- Cohen J. A power primer. Psychol Bull 1992; 112(1): 155– 159.
- Egger M, Davey Smith G, Schneider M, et al. Bias in metaanalysis detected by a simple, graphical test. *BMJ* 1997; 315(7109): 629–634.
- 64. Duggleby WD, Degner L, Williams A, et al. Living with hope: initial evaluation of a psychosocial hope intervention for older palliative home care patients. *J Pain Symptom Manage* 2007; 33(3): 247–257.
- 65. Hall S, Goddard C, Opio D, et al. A novel approach to enhancing hope in patients with advanced cancer: a randomised phase II trial of dignity therapy. *BMJ Support Palliat Care* 2011; 1(3): 315–321.
- Hilliard RE. The effects of music therapy on the quality and length of life of people diagnosed with terminal cancer. J Music Ther 2003; 40(2): 113–137.
- 67. Horne-Thompson A and Grocke D. The effect of music therapy on anxiety in patients who are terminally ill. *J Palliat Med* 2008; 11(4): 582–590.
- Juliao M, Oliveira F, Nunes B, et al. Efficacy of dignity therapy on depression and anxiety in Portuguese terminally ill patients: a phase II randomized controlled trial. *J Palliat Med* 2014; 17(6): 688–695.
- 69. Lloyd-Williams M, Shiels C, Ellis J, et al. Pilot randomised controlled trial of focused narrative intervention for moderate to severe depression in palliative care patients: DISCERN trial. *Palliat Med* 2018; 32(1): 206–215.
- Mok E, Lau KP, Lai T, et al. The meaning of life intervention for patients with advanced-stage cancer: development and pilot study. Oncol Nurs Forum 2012; 39(6): E480–E488.
- 71. Ng CG, Lai KT, Tan SB, et al. The effect of 5 minutes of mindful breathing to the perception of distress and physiological responses in palliative care cancer patients: a randomized controlled study. *J Palliat Med* 2016; 19(9): 917–924.
- 72. Domingo JP, Matamoros NE, Danés CF, et al. Effectiveness of music therapy in advanced cancer patients admitted to a palliative care unit: a non-randomized controlled, clinical trial. *Music Med* 2015; 7: 23–31.
- 73. Steinhauser KE, Alexander SC, Byock IR, et al. Do preparation and life completion discussions improve functioning and quality of life in seriously ill patients? Pilot randomized control trial. *J Palliat Med* 2008; 11(9): 1234–1240.
- 74. Vuksanovic D, Green HJ, Dyck M, et al. Dignity therapy and life review for palliative care patients: a randomized controlled trial. *J Pain Symptom Manage* 2017; 53(2): 162–170. e1.
- Xiao H, Kwong E, Pang S, et al. Effect of a life review program for Chinese patients with advanced cancer: a randomized controlled trial. Cancer Nurs 2013; 36(4): 274–283.
- Steinhauser KE, Alexander S, Olsen MK, et al. Addressing patient emotional and existential needs during serious illness: results of the outlook randomized controlled trial. J Pain Symptom Manage 2017; 54: 898–908.
- 77. Morris SB and DeShon RP. Combining effect size estimates in meta-analysis with repeated measures and independent-groups designs. *Psychol Methods* 2002; 7(1): 105–125.

- 78. Hall S, Goddard C, Speck P, et al. "It makes me feel that I'm still relevant": a qualitative study of the views of nursing home residents on dignity therapy and taking part in a phase II randomised controlled trial of a palliative care psychotherapy. *Palliat Med* 2013; 27(4): 358–366.
- 79. Peterman AH, Fitchett G, Brady MJ, et al. Measuring spiritual well-being in people with cancer: the Functional
- Assessment of Chronic Illness Therapy—Spiritual Well-Being Scale (FACIT-Sp). *Ann Behav Med* 2002; 24(1): 49–58.
- Bieleninik L, Geretsegger M, Mossler K, et al. Effects of improvisational music therapy vs enhanced standard care on symptom severity among children with autism spectrum disorder: the TIME—a randomized clinical trial. *JAMA* 2017; 318(6): 525–535.